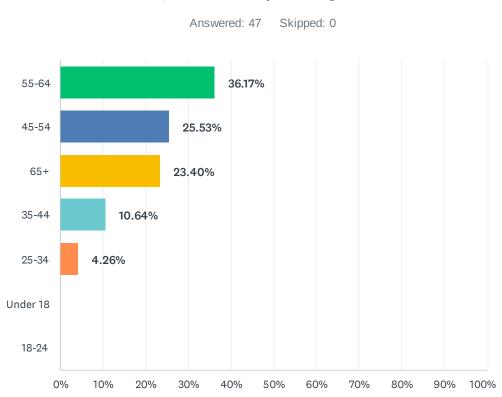
# Q1 Which Electoral Area / Municipality do you live in?

Answered: 47 Skipped: 0

Electoral Area A - Red Bluff / Quesnel South Electoral Area B - Bouchie Lake / Quesn Electoral Area C - Barlow / Barkerville Electoral Area D - McLeese Lake / Willi Electoral Area E - Dog Creek / Hodgson / So Electoral Area F - 150 Mile / Likely / Electoral Area G - 108 Mile / Lac La Hache Electoral Area G - 108 Mile / Lac La Hache Electoral Area H - Canim Lake / Forest Grove Electoral Area I - Nazko / West Fraser Electoral Area J - West Chilcotin / Electoral Area K - East Chilcotin /									
L - Interlakes								100.0	00%
/ Lone Butte									
District of 100 Mile House									
City of Quesnel									
District of Wells									
City of Williams Lake									
I don't live in the Cariboo Regional									
C	9% 10	% 20%	% 30%	40%	50%	60% 7	70% 80	% 90%	100%

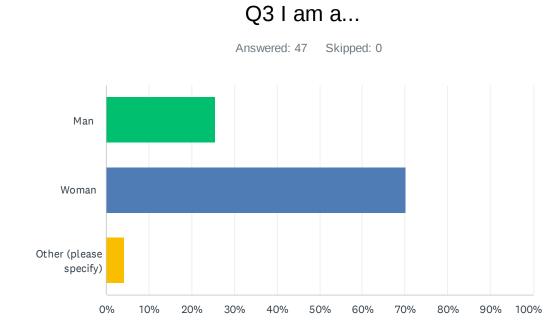
ANSWER CHOICES	RESPONSE	S
Electoral Area A - Red Bluff / Quesnel South	0.00%	0
Electoral Area B - Bouchie Lake / Quesnel West	0.00%	0
Electoral Area C - Barlow / Barkerville	0.00%	0
Electoral Area D - McLeese Lake / Williams Lake North	0.00%	0
Electoral Area E - Dog Creek / Hodgson / South Lakeside	0.00%	0
Electoral Area F - 150 Mile / Likely / Horsefly	0.00%	0
Electoral Area G - 108 Mile / Lac La Hache	0.00%	0
Electoral Area H - Canim Lake / Forest Grove	0.00%	0
Electoral Area I - Nazko / West Fraser	0.00%	0
Electoral Area J - West Chilcotin / Anahim Lake / Nimpo Lake	0.00%	0
Electoral Area K - East Chilcotin / Alexis Creek / Riske Creek	0.00%	0
Electoral Area L - Interlakes / Lone Butte	100.00%	47
District of 100 Mile House	0.00%	0
City of Quesnel	0.00%	0
District of Wells	0.00%	0
City of Williams Lake	0.00%	0
I don't live in the Cariboo Regional District (please specify which community you live in)	0.00%	0
TOTAL		47
# I DON'T LIVE IN THE CARIBOO REGIONAL DISTRICT (PLEASE SPECIFY WHICH	DATE	

COMMUNITY YOU LIVE IN) There are no responses.



ANSWER CHOICES	RESPONSES
55-64	36.17% 17
45-54	25.53% 12
65+	23.40% 11
35-44	10.64% 5
25-34	4.26% 2
Under 18	0.00% 0
18-24	0.00% 0
TOTAL	47

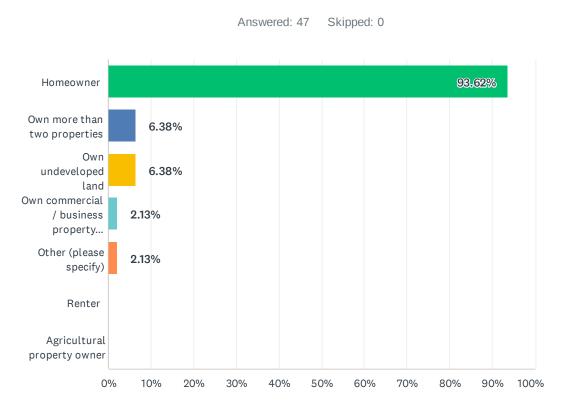
# Q2 What is your age?



ANSWER CHOICES	RESPONSES	
Man	25.53%	12
Woman	70.21%	33
Other (please specify)	4.26%	2
TOTAL		47

#	OTHER (PLEASE SPECIFY)	DATE
1	God	2/16/2025 1:43 PM
2	None of your business	2/5/2025 7:45 PM

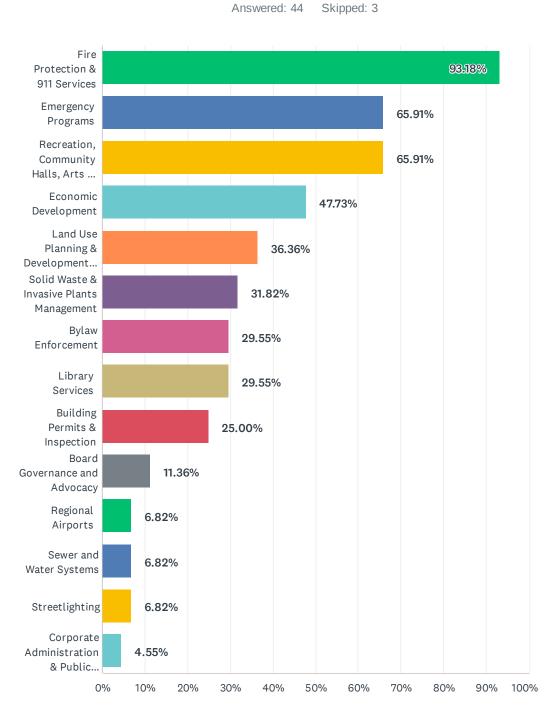
## Q4 What is your property ownership status? Check all that apply.



ANSWER CHOICES	RESPONSES	
Homeowner	93.62%	44
Own more than two properties	6.38%	3
Own undeveloped land	6.38%	3
Own commercial / business property (non-agricultural)	2.13%	1
Other (please specify)	2.13%	1
Renter	0.00%	0
Agricultural property owner	0.00%	0
Total Respondents: 47		
# OTHER (PLEASE SPECIFY)	DATE	

1	Hahahaha	2/16/2025 1:43 PM

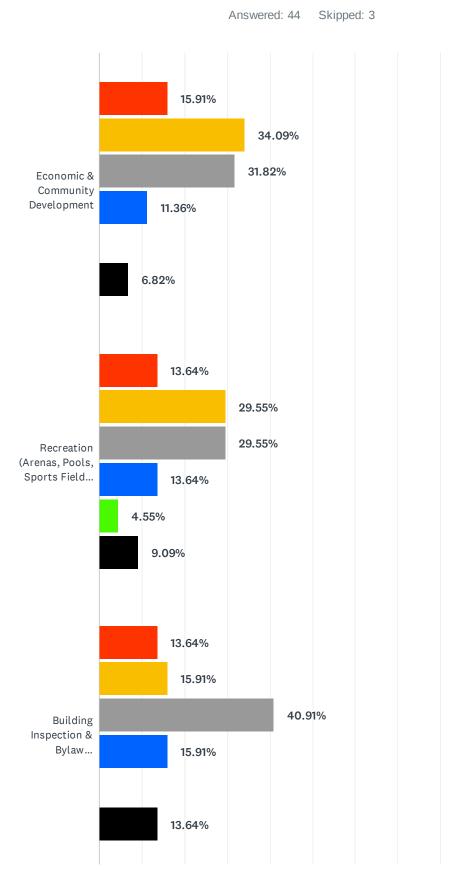
## Q5 Please select the five most important regional district services for you.

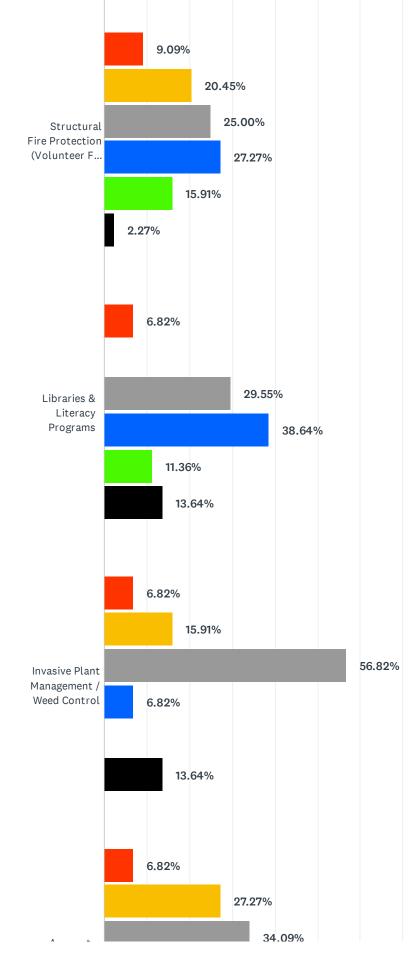


## SurveyMonkey

ANSWER CHOICES	RESPONSES	
Fire Protection & 911 Services	93.18%	41
Emergency Programs	65.91%	29
Recreation, Community Halls, Arts & Culture	65.91%	29
Economic Development	47.73%	21
Land Use Planning & Development Regulation	36.36%	16
Solid Waste & Invasive Plants Management	31.82%	14
Bylaw Enforcement	29.55%	13
Library Services	29.55%	13
Building Permits & Inspection	25.00%	11
Board Governance and Advocacy	11.36%	5
Regional Airports	6.82%	3
Sewer and Water Systems	6.82%	3
Streetlighting	6.82%	3
Corporate Administration & Public Relations	4.55%	2
Total Respondents: 44		

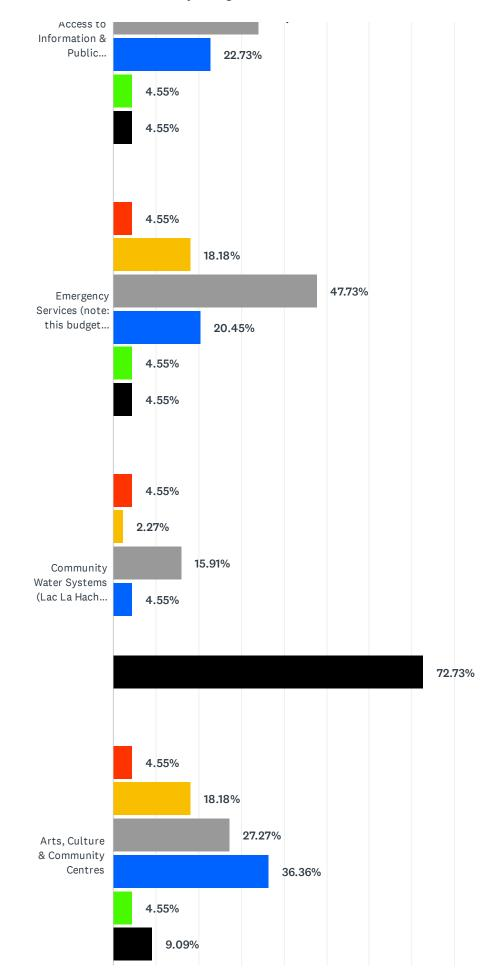
# Q6 Please rate your level of satisfaction with the level of service available in your area for the following services:

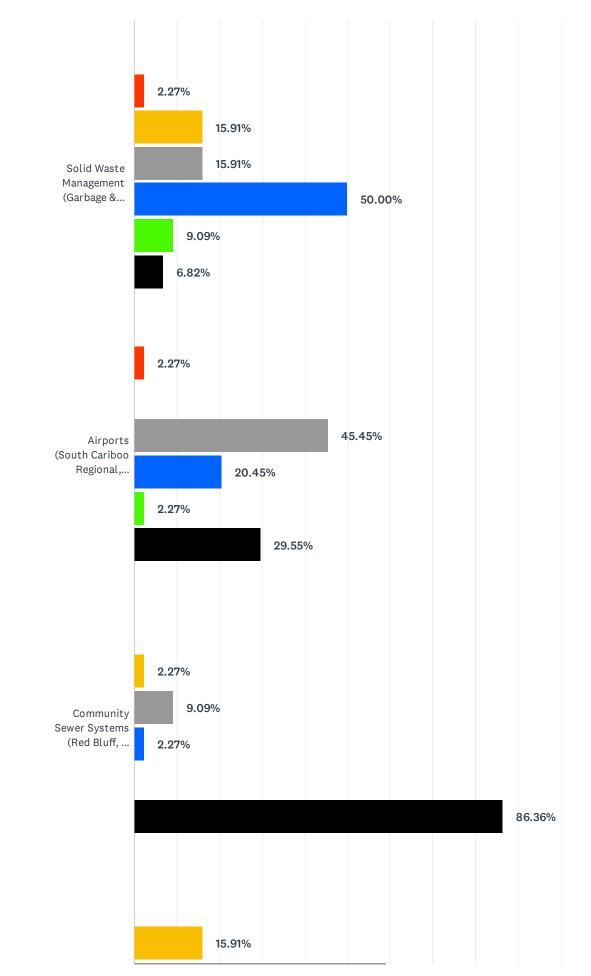




SurveyMonkey

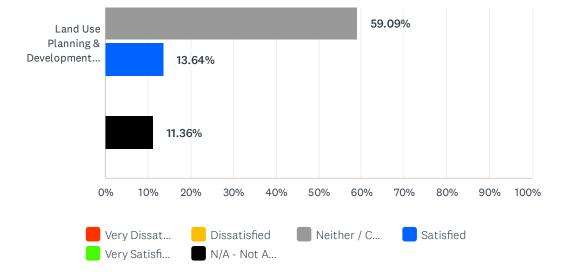
#### 2025-2029 Financial Plan Survey - Regional Priorities





#### SurveyMonkey

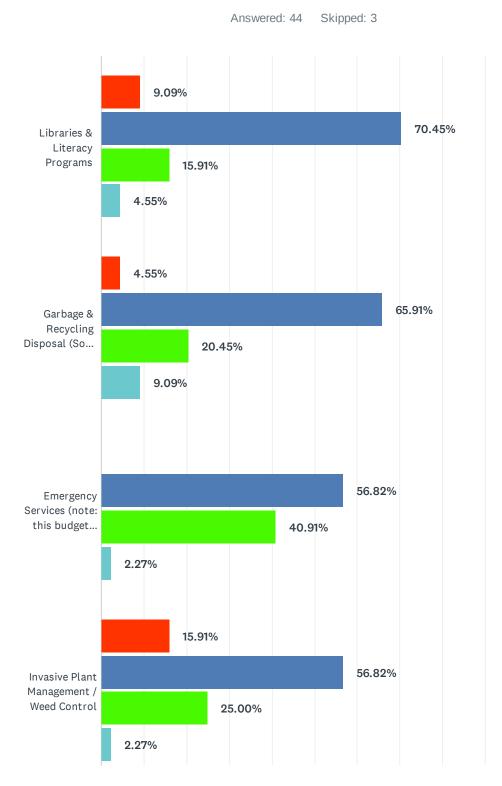
#### 2025-2029 Financial Plan Survey - Regional Priorities



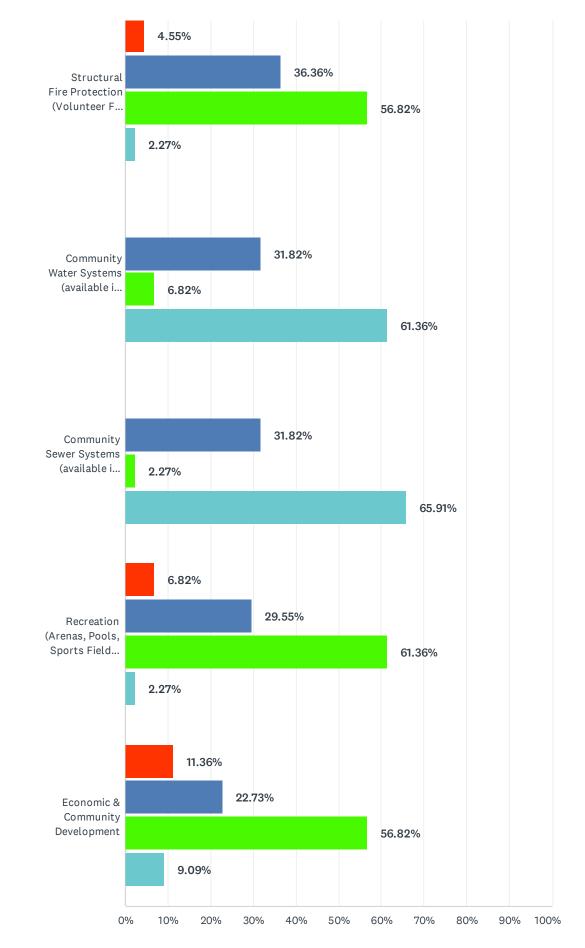
SurveyMonkey

	VERY DISSATISFIED	DISSATISFIED	NEITHER / CONTENT	SATISFIED	VERY SATISFIED	N/A - NOT APPLICABLE	TOTAL
Economic & Community Development	15.91% 7	34.09% 15	31.82% 14	11.36% 5	0.00%	6.82% 3	44
Recreation (Arenas, Pools, Sports Fields, Trails)	13.64% 6	29.55% 13	29.55% 13	13.64% 6	4.55% 2	9.09% 4	44
Building Inspection & Bylaw Enforcement	13.64% 6	15.91% 7	40.91% 18	15.91% 7	0.00% 0	13.64% 6	44
Structural Fire Protection (Volunteer Fire Departments)	9.09% 4	20.45% 9	25.00% 11	27.27% 12	15.91% 7	2.27% 1	44
Libraries & Literacy Programs	6.82% 3	0.00% 0	29.55% 13	38.64% 17	11.36% 5	13.64% 6	44
Invasive Plant Management / Weed Control	6.82% 3	15.91% 7	56.82% 25	6.82% 3	0.00% 0	13.64% 6	44
Access to Information & Public Engagement	6.82% 3	27.27% 12	34.09% 15	22.73% 10	4.55% 2	4.55% 2	44
Emergency Services (note: this budget does not fund BC Wildfire)	4.55% 2	18.18% 8	47.73% 21	20.45% 9	4.55% 2	4.55% 2	44
Community Water Systems (Lac La Hache, Alexis Creek, Benjamin, 103 & 108 Mile, Forest Grove, Gateway, Horse Lake, Lexington, Russet Bluff, Canim Lake)	4.55% 2	2.27% 1	15.91% 7	4.55% 2	0.00% 0	72.73% 32	44
Arts, Culture & Community Centres	4.55% 2	18.18% 8	27.27% 12	36.36% 16	4.55% 2	9.09% 4	44
Solid Waste Management (Garbage & Recycling)	2.27% 1	15.91% 7	15.91% 7	50.00% 22	9.09% 4	6.82% 3	44
Airports (South Cariboo Regional, Anahim Lake, Quesnel, Likely)	2.27% 1	0.00% 0	45.45% 20	20.45% 9	2.27% 1	29.55% 13	44
Community Sewer Systems (Red Bluff, Lac La Hache, Alexis Creek, Wildwood, Pine Valley)	0.00% 0	2.27% 1	9.09% 4	2.27% 1	0.00% 0	86.36% 38	44
Land Use Planning & Development Regulation	0.00% 0	15.91% 7	59.09% 26	13.64% 6	0.00% 0	11.36% 5	44

Q7 Should the CRD increase, decrease, or maintain existing levels of service for the following functions?Note: Increasing service availability/levels requires additional funding from taxation or user fees since costs would increase, whereas a decrease in service availability/levels generally does not. Maintaining existing services would see only increases for inflation.







Decrease s...

📕 Keep it the ...

Increase se... N/A - Not A...

	DECREASE SERVICES	KEEP IT THE SAME	INCREASE SERVICES	N/A - NOT APPLICABLE	TOTAL
Libraries & Literacy Programs	9.09% 4	70.45% 31	15.91% 7	4.55% 2	44
Garbage & Recycling Disposal (Solid Waste Management)	4.55% 2	65.91% 29	20.45% 9	9.09% 4	44
Emergency Services (note: this budget does not fund BC Wildfire)	0.00% 0	56.82% 25	40.91% 18	2.27% 1	44
Invasive Plant Management / Weed Control	15.91% 7	56.82% 25	25.00% 11	2.27% 1	44
Airports (Only South Cariboo, Anahim Lake, Quesnel & Likely)	4.55% 2	54.55% 24	9.09% 4	31.82% 14	44
Land Use Planning & Development Regulation	11.36% 5	50.00% 22	29.55% 13	9.09% 4	44
Building Inspection & Bylaw Enforcement	18.18% 8	47.73% 21	29.55% 13	4.55% 2	44
Arts, Culture & Community Centres	6.82% 3	47.73% 21	38.64% 17	6.82% 3	44
Access to Information & Public Engagement	2.27% 1	38.64% 17	54.55% 24	4.55% 2	44
Structural Fire Protection (Volunteer Fire Departments)	4.55% 2	36.36% 16	56.82% 25	2.27% 1	44
Community Water Systems (available in only 11 rural communities)	0.00%	31.82% 14	6.82% 3	61.36% 27	44
Community Sewer Systems (available in only 6 rural communities	0.00%	31.82% 14	2.27% 1	65.91% 29	44
Recreation (Arenas, Pools, Sports Fields, Trails)	6.82% 3	29.55% 13	61.36% 27	2.27% 1	44
Economic & Community Development	11.36% 5	22.73% 10	56.82% 25	9.09% 4	44

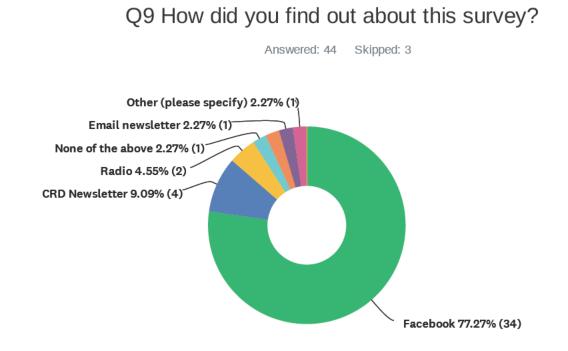
# Q8 Is there anything you would like to add about service levels and availability in your area?

Answered: 23 Skipped: 24

#	RESPONSES	DATE
1	Recreation Ashcroft and Williams lake have a pool- I dont even have kids and I know how badly our community needs one!!!!	2/18/2025 4:32 AM
2	Recreation Swimming pool in south cariboo is needed and indoor walking track.	2/15/2025 8:11 AM
3	Engagement More interaction from the village, (elected members).	2/13/2025 11:10 AM
4	<b>Non-CRD Services</b> The so called legal marijuana grow operations need to be abolished! We have a very large grow operation close to us and there is never any one there checking up on the operation from any authority source to make sure they are legal and have the amount of plants they are registered to have. It is much larger than they are allowed. It stinks out our whole neighbourhood and has made us sickened to be out on our own property when they are venting. Get rid of them!!!!!!!!	2/11/2025 9:03 AM
5	Non-CRD Services Recreation Taxes Ants are really bad in huge nests during the summer, support for this or a number to call for people to help with this situation would be awesome There are so many outside funding options or people to donate funds a community centre with a pool would be a huge asset to the community. The vacant buildings should be subject to a vacancy charge, any vacant buildings after 6 months is charge \$500/business \$2000. They can request extension if they have vacant and have planned development or changes but otherwise this vacancy charge would prevent vacancies in the buildings in town. For instance the red coach inn needs to be dealt with.	2/10/2025 8:54 AM
6	Invasive Plants Non-CRD Services Solid Waste I have lived here since 2018 and applied for assistance for invasive plants. I followed up several times with NO response!!!! Also I would like to know how much of our recycling is being recycled. Community and community events are vital to small towns. An increase in policing, especially break ins and thefts is needed.	2/8/2025 9:21 PM
7	<b>Fire Protection</b> Non-CRD Services <b>Taxes</b> I find it confusing how more of our tax dollars go towards volunteer fire departments than our only and under funded 100 Mile hospital. Seniors and chronically ill patients are having to travel hours for appointments and services not available locally. I've used the hospital 10x more than I've ever needed a fire department.	2/6/2025 1:15 PM
8	Non-CRD Services I think the government should keep their nose out of private citizens business.	2/5/2025 8:25 PM
9	<b>Recreation</b> Quit trying to force us to pay for pools that will not benefit most senior rural residents	2/5/2025 7:51 PM
10	Economic Development Draw people to the South Cariboo region.	2/5/2025 8:56 AM
11	Recreation 100 Mile needs a pool	2/4/2025 10:11 PM
12	Administration Taxes There's way too much government at tax payers expense! Budgets are good debt bad!	2/4/2025 2:23 PM
13	No	2/2/2025 11:59 AM
14	Economic Development Need economic development badly	2/2/2025 5:45 AM
15	Economic Development Recreation More walking trails. Bigger business	2/1/2025 4:46 AM
16	Economic Development Non-CRD Services Recreation Having more things for economy and services for recreation for all ages. Hopefully some day a decent pool would be wonderful addition. More indigenous learning opportunities.	1/31/2025 6:46 PM
17	Non-CRD Services Fix the potholes in the rancheyyes that have been here on N horselake	1/31/2025 8:01 AM

road for the last 6 years! Stop increasing my property taxes while offering no improvement in services, ie: no pothole repair

1/31/2025 6:23 AM
1/31/2025 12:33 AN
1/30/2025 9:35 PM
1/30/2025 8:56 AM
1/30/2025 3:41 AM
1/29/2025 2:47 PM
-



ANSWER CHOICES		R	SPONSES	
Facebook		77	77.27%	
CRD Newsletter		9.	9.09%	
Radio		4.	4.55%	
None of the above		2.2	2.27%	
From a friend / colleague / family member (Word of mouth)		2.2	2.27%	
Email newsletter		2.2	2.27%	
Other (please specify)		2.2	2.27%	
Twitter		0.0	0.00%	
Instagram		0.0	00%	0
LinkedIn		0.0	00%	0
Local newspaper		0.0	0.00%	
Poster		0.0	0.00%	
I called the CRD		0.0	00%	0
TOTAL				44
#	OTHER (PLEASE SPECIFY)		DATE	
1	It came to me in a dream.		2/16/2025 1:47 PM	